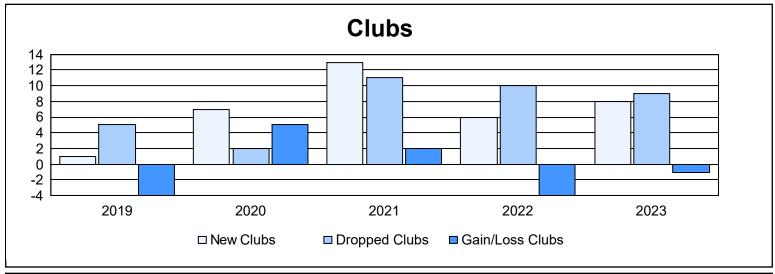
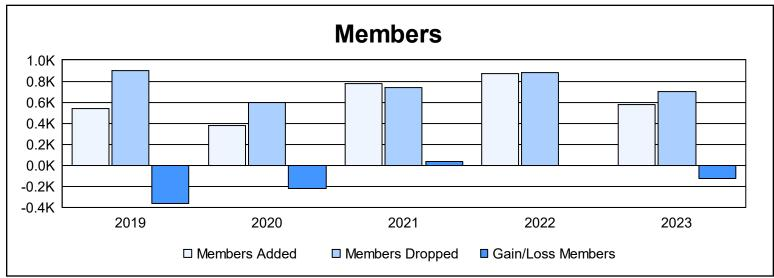
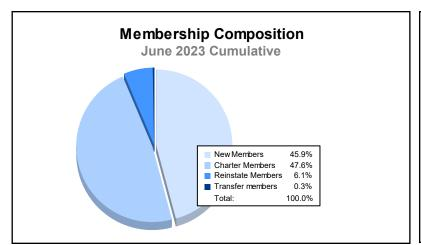
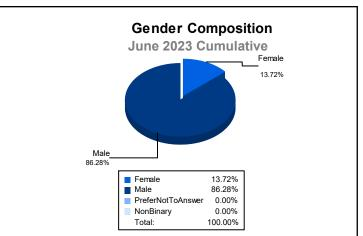
District 318 B As of June 2023 Cumulative

Year	New Clubs	Dropped Clubs	Gain/ Loss Clubs	New Members	Charter Members	Reinstate Members	Transfer Members	Total Member Added	Total Members Dropped	Gain/ Loss Members
2018-2019	1	5	-4	204	140	192	0	536	899	-363
2019-2020	7	2	5	158	169	48	4	379	599	-220
2020-2021	13	11	2	262	373	110	30	775	737	38
2021-2022	6	10	-4	382	339	147	6	874	879	-5
2022-2023	8	9	-1	263	273	35	2	573	697	-124
Average	7	7	0	254	259	106	8	627	762	-135









MBR0065 Page 2 of 2 3/6/2024 2:33:34PM